Learning to read and write

Workbook

On the road







How to work

Each workbook is about one topic. It has reading, writing, spelling and maths activities. It also has tips for learning along the way.

Try the activities in the workbook



Find a mentor

A mentor is a friend or family member who can help you.



Ring the Hotline

The Hotline teachers can help you. Phone 1300 6 555 06.



Notes for your mentor

Welcome! The help you give your learner is gold. The best thing you can do is to work together slowly, let your learner make mistakes and be patient!

Here are some of the ways you can help:

Activities: In each activity, the first one is already done, to show you what to do. Talk to your learner about it, then see how they go with the rest. Then check the answers together.

Talk about the topic. This will help you both be ready with the sorts of words and ideas you'll be using.

Read out loud. Let your learner read any words they already know. Then read any new words and sentences out loud to your learner. Next, try reading along together. Go slowly. You can do this lots of times.

Don't jump in as soon as they make a mistake. Pause. Let them hear themselves, and work out if something doesn't make sense. Then they can try again.

Does your learner need glasses? If so, make sure they are wearing them. If you're not sure, check how well they can see the letters on the page. Your learner might need to get some.

Writing or copying. It's OK to try on scrap paper first. Get your learner to check their own work.

More ideas:

- Browse through the workbook yourself before you start.
- Keep work sessions short, watch for when your learner has had enough.
- You can ring the Hotline anytime any time.

In this workbook:

- Talk about the topic and read topic words
- Read some road signs
- Use a spelling notebook
- Learn the alphabet
- Read number words
- Read a petrol docket
- Write details after an accident



Talk about being on the road



- How do you use the road? Car, bike, bus or foot?
- Is it easy to get around?
- When are you on the road? Busy or quiet times?
- What about the traffic?

Reading

Useful words for this topic.



car



truck



bus



road



sign



driver



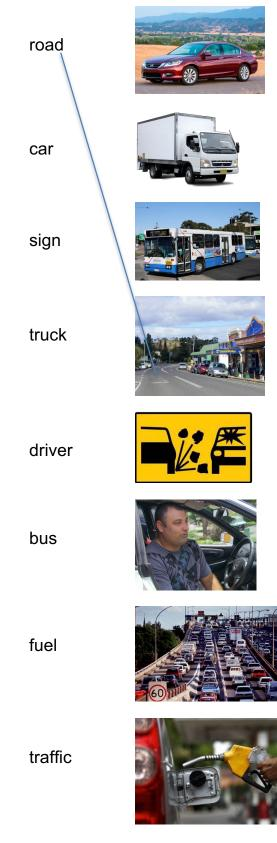
traffic



fuel

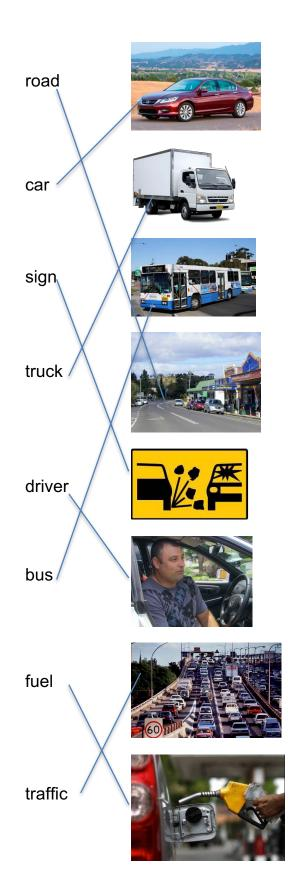
Activity:

Match each word to the picture.



 \checkmark Check your answers on the next page.







Draw a circle around all the words you can read.

Are you a driver? Do you drive a car, a bus or a truck? You have to read the road signs. They help the traffic flow.

Activity:

Write the best word in each space.

driver	truck	car	road
bus	drive	signs	traffic

Are	you a	<u>driver</u> ? Do	you	d a c,
a b_	or	a t?	You	have to read the
r	\$	They	help	the <i>t</i> flow.

✓ Answers	
Are you a <u>driver</u> ? Do you <u>drive</u> a <u>car</u> ,	
a <u>bus</u> or a <u>truck</u> ? You have to read the	
<u>road</u> <u>signs</u> . They help the <u>traffic</u> flow.	

Who are these people?



passenger



pedestrians

Activity:

Read the story.

Are you a driver? The other people in the car are your passengers. You have to read the road signs to watch for pedestrians.

Write the best word in each space.

driver	road	passengers
car	pedestrians	signs

Are you a <u>driver</u> ?	The other people	in the <i>c</i> d	re your
<i>P</i>	You have to read	the <i>r</i>	S
to watch for <i>p</i>	·		

Are you a <u>driver</u> ? The other people in the <u>car</u> are your	
<u>passengers</u> . You have to read the <u>road</u> <u>signs</u>	
to watch for <u>pedestrians</u> .	



Activity: Copy the writing.

Are you a driver? Do you drive a car,

a bus or a truck?

Write here. Check. Fix mistakes

Try again. Check. Fix mistakes

And again. Check. Fix mistakes

Have you got faster? Try some other sentences.



Learn these words:

stop exit no left right speed	stop	exit	no	left	right	speed
-------------------------------	------	------	----	------	-------	-------

Can you read these road signs?









Activity:

Road signs with **NO** Draw a circle around **NO** in each one.











Activity:

Road signs with **LEFT.** Draw a circle around **LEFT** in each one.









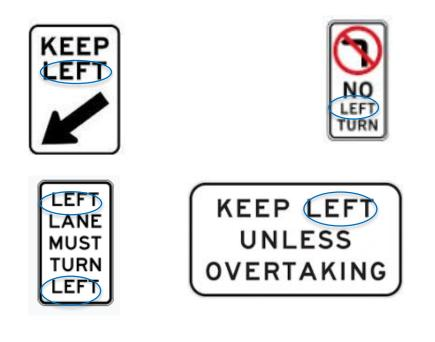
Road signs with **RIGHT**. Draw a circle around **RIGHT** in each one.







```
✓ Answers
LEFT
```



RIGHT



Activity:

Road signs with **SPEED.** Draw a circle around **SPEED.**



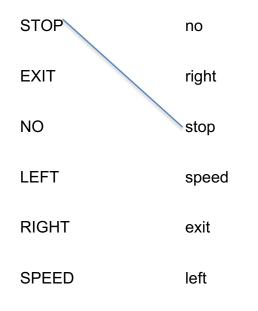


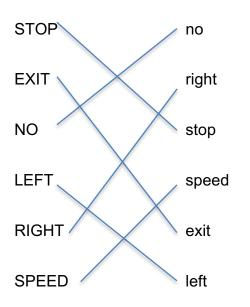
✓ Answers



Activity:

Signs on the road are in capital letters. Match them to lower case words.









STOP or stop

Words with **op**:

stop	top	hop	shop	сор	
Activity:					

Activity:

	Trace	сору	сору	сору
st <i>op</i>	stop	stop	stop	stop
top	top			
sh <i>op</i>	sh <i>op</i>			
сор	сор			
h <i>op</i>	h <i>op</i>			

Write the best word:

St_____ at the *t_____ sh_____*. l see a *c*____!

H_____ into the next sh_____.

Try again:

_____ at the _____. l see a ____! _____ into the next _____.

✓ Answers *Stop* at the *top shop*. I see a *cop*! Hop into the next shop.



Spelling tip: Use a spelling notebook to learn words you need.


- Get a book with all the letters down the side. That's the alphabet. An address book is good.
- Copy new words on the page that has the same first letter.
- Keep the notebook handy.



Activity:

Write down words you want to learn to spell.

- Circle the first letter.
- Add your words to your spelling notebook
- Practise them on your own paper.



The alphabet (say: al / fa / bet)

Learn the alphabet to make using a spelling notebook easy.

Activity:

Copy the letters. Kids sing them to help them remember.

A	Capital letters
B	ABCD <u>ABCD</u>
C D	E F G
Е	НІЈК
F G	L M N O P
H	Q R S
I	T U V
K	W X Y Z
L M	
N	Lower case letters
O P	abcd
Q	efg
R S	hijk
	lmnop
U V	qrs
W X	tuv
Y	w x
Z	y z







Learn words for numbers.



Numbers 1 to 10

1	one	6	six
2	two	7	seven
3	three	8	eight
4	four	9	nine
5	five	10	ten

Activity:

one	two	three	four	five
six	seven	eight	nine	ten


Write the word with each number:

1	5	7	2	9
one				
8	3	10	6	4

1	5	7	2	9
one	five	seven	two	nine
8	3	10	6	4
eight	three	ten	six	four

Write words for each number:

one	two	three	four	five
six	seven	eight	nine	ten







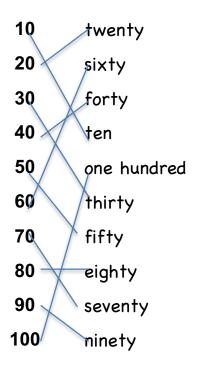
Numbers 10 to 100	10	ten
	20	twenty
	30	thirty
	40	forty
	50	fifty
	60	sixty
	70	seventy
	80	eighty
	90	ninety
	100	one hundred

Activity:

Match each number and word:

10	twenty
20	sixty
30	forty
40	ten
50	one hundred
60	thirty
70	fifty
80	eighty
90	seventy
100	ninety

✓ Answers



Activity:

Number words

ten	twenty	thirty	forty	fifty
sixty	seventy	eighty	ninety	one hundred

Write each word with the same number

10	30	50	80	100
ten				
40	70	20	90	60

10	30	50	80	100
ten	thirty	fifty	eighty	one hundred
40	70	20	90	60
forty	seventy	twenty	ninety	sixty

Activity:

Try putting some numbers together.

60 and 5 is 65	sixty-five
20 and 4 is 24	
70 and 8 is	
50 and 1 is	
40 and 7 is	
100 and 9 is	

e	60 and 5 is <i>65</i>	sixty-five
2	20 and 4 is <i>24</i>	twenty-four
7	70 and 8 is 7 <i>8</i>	seventy-eight
ŧ	50 and 1 is <i>51</i>	fifty-one
2	40 and 7 is 47	forty-seven
1	100 and 9 is <i>109</i>	one hundred and nine



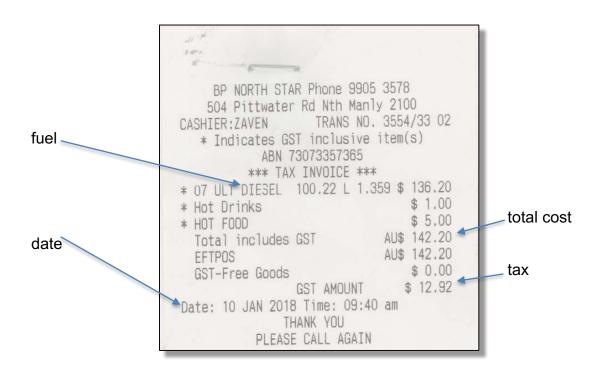


Here is a docket for fuel. It is for diesel. The *docket* is the *bill*.

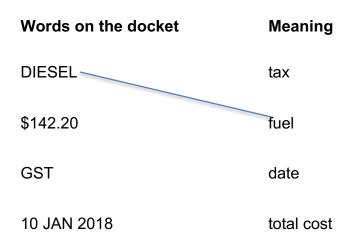
all the	
8	
BP NORTH STAR Phone 99 504 Pittwater Rd Nth Ma CASHIER:ZAVEN TRANS N * Indicates GST inclusiv ABN 73073357365 *** TAX INVOICE *	anly 2100 NO. 3554/33 02 ve item(s) 5
* 07 ULT DIESEL 100.22 L	
* Hot Drinks	\$ 1.00
* HOT FOOD	\$ 5.00 AU\$ 142.20
Total includes GST	AU\$ 142.20
EFTPOS GST-Free Goods	\$ 0.00
	T \$ 12.92
Date: 10 JAN 2018 Time: 09	A STATE AND A STAT
THANK YOU	
PLEASE CALL AGA	IN

Activity:


Read the docket.



Match the words to the docket.



✓ Answers



Activity:

What does it cost?

*** TAX INVOICE	***
* 07 ULT DIESEL 100.22 L	
* Hot Drinks	\$ 1.00
* HOT FOOD	\$ 5.00
Total includes GST	AU\$ 142.20
EFTPOS	AU\$ 142.20
GST-Free Goods	\$ 0.00
GST AMOUN	T \$ 12.92
Date: 10 JAN 2018 Time: 09 THANK YOU	1:40 am
PLEASE CALL AGA	IN

Write the price:

diesel	\$
total	\$
GST	\$

diesel	\$136.20
total	\$142.20
GST	\$12.92



What do you do if you have an accident?



You must:

- Stop somewhere safe.
- Check is everyone OK?
- Swap details

You might need to:

- Call 000
- Report the damage to police
- Get towed
- Call your insurance

And:

• Stay calm.





Here are the accident details:



The date was 22 February, 2018 The time was 11.15 am The place was Bondi Beach Carpark. The driver's name is Mark Burke. He lives at 5 South Street, Bondi, in NSW. Postcode 2026. His mobile is 0412 345 678. His licence number is 1234AB. His car is a Silver Corolla, 2005 model. The rego is ABC 12Z.

Activity:

Write	e the details:	
Date:	:	Time:
Place	e:	
Drive	er's Name:	
Drive	er's Address:	
Mobil	ile: Liceno	ce No:
Car n	make and model:	
Car r	rego:	
✓ c	Check your answers on the next	page.

✓ Answers

Date:	22 February, 2	<u>018</u> Tin	ne:	11.15 am	
Place:	Bond	li Beach Co	arpark		
Driver	s Name:	Mark Bu	rke		
Driver'	s Address: <i>South</i>	Street, B	ondi, N	SW. 2026.	
Mobile	:: <u>0412 345 678</u>	Lice	ence No:	1234AB.	
Car m	ake and model:	Silver Co	rolla, 2	2005 model	•
Car re	go: ABC 12Z.				

Out and about

Here are some ways you can use the work you've done in this workbook.

- Look for the words you've learned on the road
- Read the words on road signs. Find the same words in other places.
- Find number words in shops, ads, magazines, at home.
- Add more words to a spelling notebook
- Check the prices of fuel at fuel stations
- Read the docket when you buy fuel.

To finish this workbook

Here are some short activities to check how you went with your learning.

Activity:

Read the story. Some of the words you learned are in it.

Are you a driver? Do you drive a car, a bus or a truck? You have to read the road signs. They help the traffic flow.

The other people in the car are your passengers. You have to read the road signs to watch for pedestrians.

Mark had an accident. He had to stop, then call the cops and go to the cop shop.

Check your spelling:

stop	 -	
top	 -	
shop	 -	
сор	 -	
hop	 -	

Write the number words in the right order:

one	three	seven	nine	five
six	ten	two	four	eight

one	

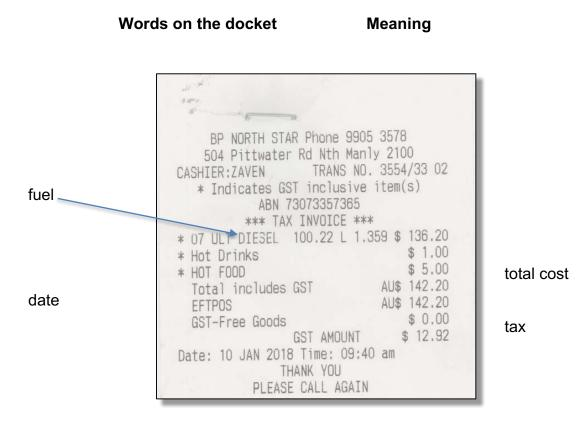
✓ Answers

one	six
two	seven
three	eight
four	nine
five	ten

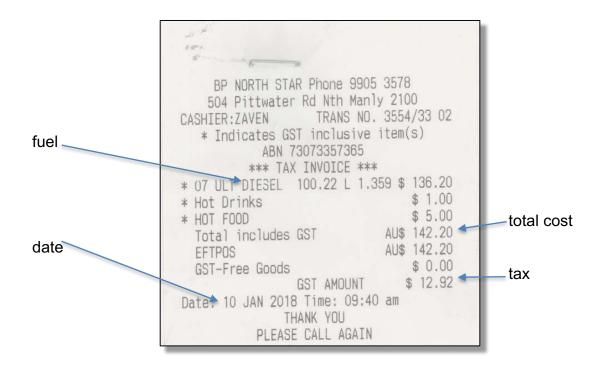
Practise writing personal details. Use your own details, and today's date.

Date:	Time:	
Driver's Name:		
Driver's Address:		
Mobile:	Licence No:	
Car make and model:		
Car rego:		

Match the words on the docket that mean the same:







Congratulations! You have finished the workbook, On the road.

Here are some of the things you've learned:

1. Words to read

car	truck	bus	road
sign	driver	traffic	fuel
passenger	pedestrians		

2. Road signs to read

stop	exit	no
left	right	speed

- 3. How to use a spelling notebook
- 4. Spell words with **op**
- 5. Read number words
- 6. Read a petrol docket
- 7. What to do in an accident and how to write the details.

This workbook was written in-house for particular target students. It is not intended for wider distribution. © 2018 by Reading Writing Hotline. Except as otherwise noted, this workbook is licensed under the Creative Commons Attribution Non-Commercial 4.0 International Licence. To view a copy of this licence, visit https://creativecommons.org/licenses/by-nc/4.0

